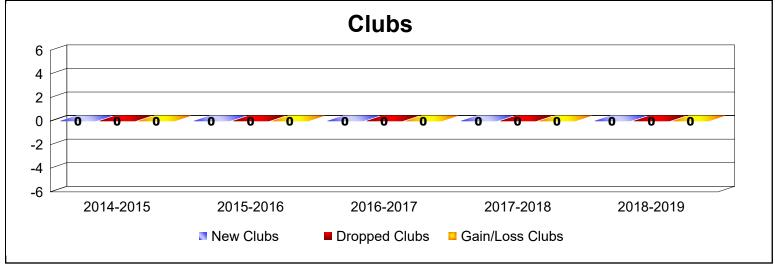
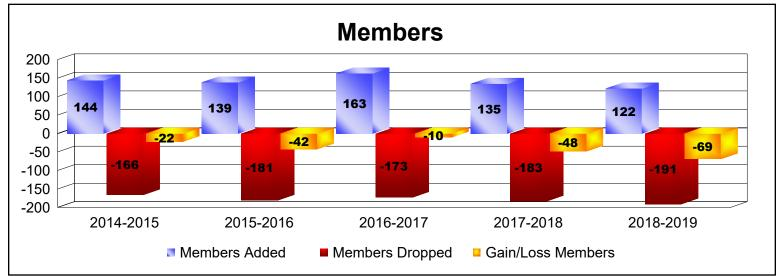
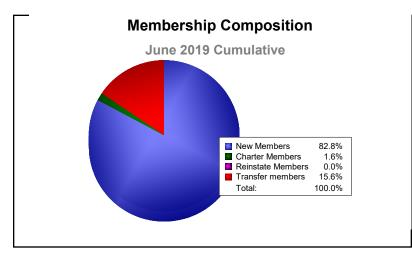
District 101 V

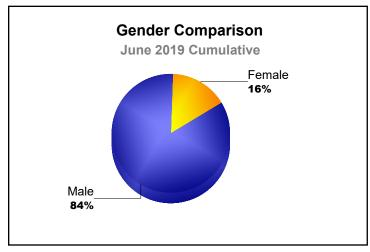
As of June 2019 Cumulative

Year	New Clubs	Dropped Clubs	Gain/ Loss Clubs	New Members	Charter Members	Reinstate Members	Transfer Members	Total Member Added	Total Members Dropped	Gain/ Loss Members
2014-2015	0	0	0	136	1	0	7	144	-166	-22
2015-2016	0	0	0	133	0	0	6	139	-181	-42
2016-2017	0	0	0	140	0	4	19	163	-173	-10
2017-2018	0	0	0	123	0	2	10	135	-183	-48
2018-2019	0	0	0	101	2	0	19	122	-191	-69
Average	0	0	0	127	1	1	12	141	-179	-38









MBR0065 Page 1 of 1 10/23/2019 1:29:21PM